

# Loews Coronado Bay Resort

Perched on its own 15-acre peninsula, Loews Coronado Bay is a private waterfront oasis just minutes from downtown Coronado, a charming resort village, and nearby San Diego.

4000 Coronado Bay Road Coronado, CA 92118 619.424.4000 loewscoronado.com

# **Getting Here**

San Diego International Airport: 12 miles

Los Angeles International Airport: 130 miles

#### **Rooms and Suites**

440 sea-inspired guest rooms, including 40 suites with bay, marina, pool or resort views

## **Meetings and Events**

With Coronado Bay as a backdrop, your next meeting will be as inspiring as it will be productive. Featuring 65,000 square feet of flexible indoor and outdoor function space, we offer stunning options for any kind of event, each more dramatic than the next. Choose from one-of-a-kind venues including the Commodore Ballroom, Bay Terrace, Marina Terrace and Sunset Terrace. Plus, discover the Bliss, Solstice and Nectar gardens, our new outdoor venues, perfect for small private functions.

#### **Dining and Entertainment**

# **Crown Landing**

Offers casual breakfast, brunch, lunch and dinner featuring SoCal cuisine in a relaxed atmosphere.

#### Cays Lounge

Boasts breathtaking views of the skyline and Coronado Bay, along with small bites, signature cocktails and craft beers.

# La Cantina

Poolside lounge featuring legendary mojitos and south-of-the-border bites.

## Silver Strand Exchange

Serves gelato, sandwiches, salads, pastries, Starbucks® coffee, fresh juices and smoothies. Plus, a vast selection of market goods.

#### Flavor by Loews Hotels:


Eating Like a Local Made Easy. We've brought the local food scene to you by partnering with some our favorite neighborhood food and drink artisans. Serving it up fresh, right here in the hotel

## Things to Do


- Three heated pools, hot tub and dry sauna
- Three tennis courts
- · Full-service Sea Spa and Fitness Center
- Water sports and bike rentals available through Action Water Sports at our 80-slip marina
- A five minute walk to the Silver Strand Beach—also accessible via our resort golf carts
- Seasonally, enjoy our beach chairs, towels, beach toys, boogie boards and more
- A short drive to magnificent golf courses in San Diego, from public courses to PGA-caliber greens

# **At Your Service**

- Complimentary WiFi in public spaces and every guestroom
- · Onsite car rental
- · Dry cleaning, pressing and shoe shine
- Safe deposit boxes
- · 24-hour in-room dining
- · Onsite PSAV Audio/Visual
- · 24-hour business center
- · Valet and self-parking available
- Chat Your Service: need a restaurant reservation or the AC turned up?
  Just text us and we've got you covered

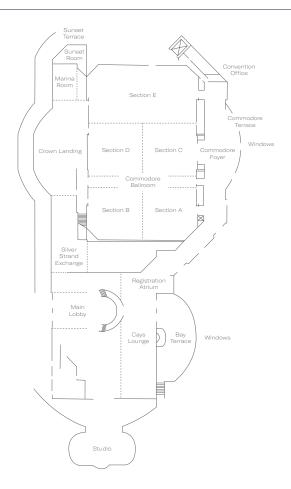




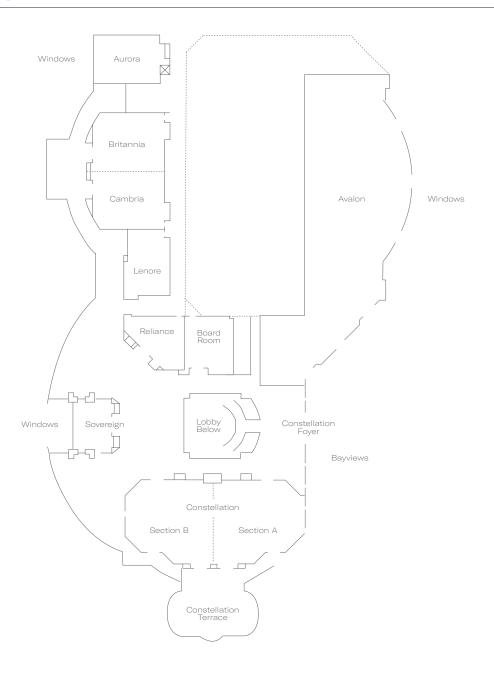


Clockwise from top: Lobby, Bayside Suite Bedroom, Commodore Foyer; Opposite page: Sovereign Meeting Room





Room	Dimensions (Ft./M)	Sq. Ft.	Ceiling (Ft./M)	Banquet	Classroom	Theater	Reception	U-Shape
First Floor								
Commodore Ballroom (A+B+C+D+E)	93 x 148/28.3 x 45.1	13764	15.8/4.8	1000	850	1500	1600	
Section A	43 x46/13.4 x 14.3	1978	15.8/4.8	160	126	210	250	40
Section B	43 ×46/13.4 × 14.3	1978	15.8/4.8	160	126	210	250	40
Section C	46 x47/14 x 14.3	2162	15.8/4.8	160	126	210	250	40
Section D	46 x46/14 x 14	2116	15.8/4.8	160	126	210	250	40
Section E	49 x 93/15 x 28.3	4557	15.8/4.8	320	260	460	600	75
Commodore (A+B+C+D)	100 x 94/28.6 x 30.5	9400	15.8/4.8	720	540	900	1100	150
Commodore (C+D+E)	93 x 95/28.3 x 29	8835	15.8/4.8	670	525	1150	1100	130
Commodore (A+B)	43 x 94/13.4 x 28.6	4042	15.8/4.8	330	267	420	600	65
Commodore (C+D)	46 x 93/14 x 28.3	4278	15.8/4.8	330	267	420	600	70
Covention Office/Storage	16 x 7.5/5 x 2.5	120	11/3.5					
Marina Room	28 x 18/8.5 x 5.5	504	12/3.7	30	18	25	30	
Sunset Room	28 x 15/8.5 x 4.6	420	12/3.7	20				
Studio	35 x 11/10.7 x 3.3	385	11.9/	20	16	26	30	
<b>Outdoor Function</b>	on Areas							
Bay Terrace	5500			400			600	
Sunset Terrace	1200			80			100	
Marina Terrace (not shown)	6200			500			700	



Room	Dimensions (Ft./M)	Sq. Ft.	Ceiling (Ft./M)	Banquet	Classroom	Theater	Reception	U-Shape
Second Floor								
Constellation (A+B)	58 x 89/17.7 x26.2	5162	11.2/3.5	350	280	500	500	80
Constellation A		2552	11.2/3.5	175	140	225	250	50
Constellation B	44 × 58/13.1 × 17.1	2552	11.2/3.5	175	140	225	250	50
Aurora		1023	11.9/3.6	60	60	90	90	32
Britannia		1044	11.9/3.6	80	60	100	100	35
Cambria	29 x 36/8.8 x 11	1044	11.9/3.6	80	60	100	100	35
Lenore	22 x 34/6.7 x 10.4	748	11.3/3.5	40	30	60	60	24
Reliance	20 × 30/6.1 × 9.1	600	10.4/3.5	30	30	60	50	23
Sovereign	30 x 30/9.1 x 9.1	900	11.9/3.8	50	50	80	80	28
Board Room	20 x 29/6 x 9	580	11/3.5	30	24	40	45	20
Avalon		3000	11/3.5	200	80	160	250	25